Breakdown – Tom Petty


BPM: 112

Strumming Pattern: DU, X, DU, X

Chords Used:

A5: 577xxx G5: 355xxx F5: 133xxx


Riffs Used (Lead Riff):



10 8 - 10		+		5 8 8
10110210	Q~ 7	0	~~~~~~~~~~~~~~~~~~~~~~~~~~~~~~~~~~~~~~	č v
0		7	7~ 5 -7	
			7	
			1.25	
e7 e7	+1	-1	r? r?	

c


	C Bm	C Bm	С	Bm	C Bm	
1	10 - 10 - 10 - 10 - 10 - 10 - 10 - 10 -	teta	No		tre	+
, ł	ff i				2	1
5		10. M PL 20 NE OF		11.40 Tel 10		
			<b>.</b>	••••		m
	•••••••					•••• 5
	5 7 7	10 8 10	• ••••	7-5-7		•••• 5
	5 7 7	10 8 10		7-5-7	58 9	




Riff-Based Chords Used:

To make the reference point easier I chose to name the riffs based on the B string notes.

This is the 5-3 (partial C and Bm chords) as referred to in the verse.



This is the "F (1-3-5-3)" as referred to in the verse.



Verse:

(5-3) (5-3) It's all right if you love me (5-3) (5-3) It's all right if you don't (5-3) (5-3) I'm not afraid of you runnin' away (5-3) F (1-3-5-3 x2) Honey, I get the feelin' you won't

(5-3) (5-3) There is no sense in pretendin' (5-3) (5-3) Your eyes give you give away (5-3) (5-3) Something inside you is feelin' like I do F (1-3-5-3 x2) (5-3) We've said all there is to say A5 G5 F5 G5 Baby, breakdown, go ahead give it to me A5 G5 F5 G5 Breakdown, honey take me through the night A5 G5 F5 G5 Breakdown, I'm standing here, can't you see? F5 (5-3) F5 (5-3) Breakdown, it's all right It's all right

## It's all right!

(Here you can repeat the whole 5-3 as often as you like, then repeat the whole 'breakdown' part, then end on the "5")