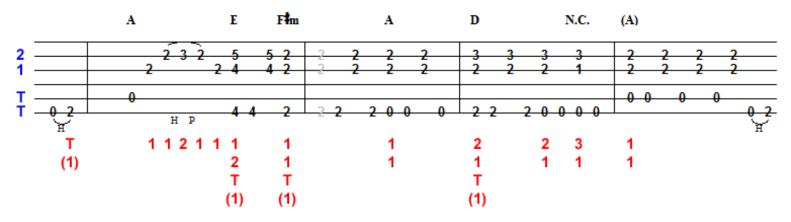
Quick Notes on "Tears In Heaven" by Eric Clapton Tempo: Official Tempo is 85 bpm (but I wouldn't use a tempo at all)

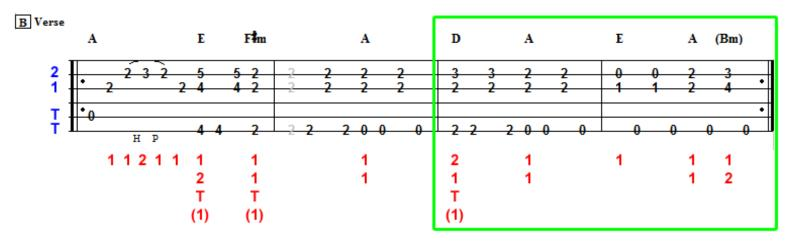
Because you have the full PDF available, I'll stick to the basic tab with fingerings.

- Blue will indicate your picking hand and red will indicate your fretting hand.
- I use my thumb ("T") but you can use your 1st finger.
- Remember that the initial 0h2 on the low E string is your "way in" to each basic theme unless otherwise noted.
- I am only implying the chord shapes here and only to keep you within a reasonable frame in playing.

Here's the intro:

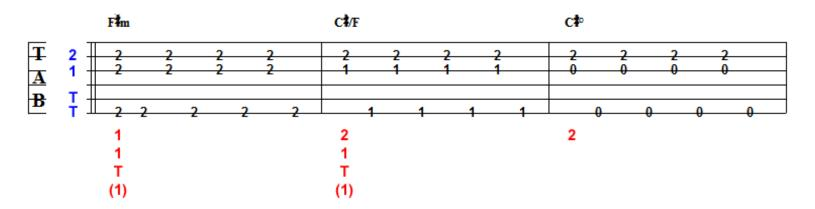


Here's the verse theme (only change is in the box):




The Chorus

*I played the chorus but didn't explain it in the lesson part. Instead, here are the fingerings for you:




The picking hand fingerings change slightly during the F#7 part, as noted below. Once you reach that F#m area it's familiar territory, so it's back to the original fingering system you've played throughout.



The Solo

The solo is played over the verse



*There is a bridge in the song, but it's rather easy. You'll find it in the PDF and it uses almost all common chord shapes. Use the fingerstyle template I've provided and I bet you'll do just fine.